Porter White & Company

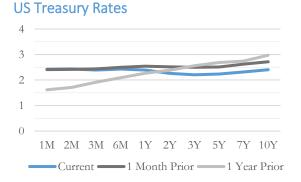
Municipal Market Update

March 31, 2019

Key Rates

Rates	Mar-19	Feb-19	Mar-18
1M Libor	2.49	2.49	1.88
3M Libor	2.60	2.62	2.31
Fed Funds Target	2.50	2.50	1.75
Fed Funds Effective	2.43	2.40	1.68
Prime	5.50	5.50	4.75
1Y Treasury	2.43	2.50	2.09

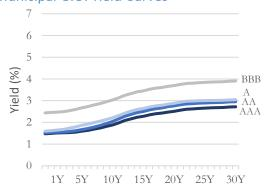
-



Local Bond Yield Data

			Yield to	Spread	Years to
Issuer	S&P	CUSIP	Worst (%)	to AAA	Worst
AL	AA	010411BN	1.67	6	5.3
HOO	AAA	439238KQ8	1.79	15	6.3
BHM	AA	09088RD29	1.80	25	4.0
UAB	AA	914745AM6	1.82	28	3.5
BJCC	AA	091156LG2	1.91	34	4.3
BAA	AA	090888GF9	1.92	41	1.3
BWWB	AA-	091096LS4	2.95	122	7.8
JC	BBB	472682RN	3.26	169	4.5

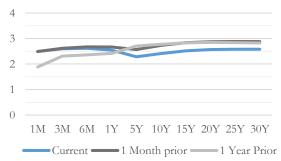
Municipal G.O. Yield Curves



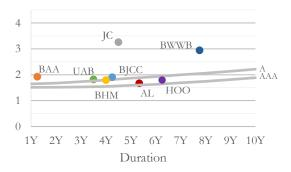
Probability of a Rate Hike

Meeting	Prob. of	Expected Fed Funds Target (%)				
Date	Cut (%)	1.25-2	2-2.25	2.25-2.5	>2.5	
May-19	6.7	0.0	6.7	93.3	0.0	
Jul-19	24.3	2.2	22.2	75.6	0.0	
Sep-19	44.3	8.0	36.3	55.7	0.0	
Dec-19	61.4	20.3	41.0	38.7	0.0	
Jan-20	67.1	26.4	40.7	32.9	0.0	

Swap Curve



Local Bond Yields



About PW&CO

Since 1975, Porter White & Company, Inc. (PW&Co) has provided a variety of specialized public finance, financial advisory and consulting services to state and local governments and not-for-profit institutions.

Our services include debt management, long-term financial planning, swap advisory, economic development, project management, investment advisory, compliance and ongoing support.

For more information about our Municipal Advisory services, please contact <u>Jim White</u> or <u>Michael Stone</u> or visit us online at <u>pwco.com</u>.

